



## SINGLE WINDOW SIGHT GLASS SW12

## DESCRIPTION

For monitoring the right operation of a steam trap to avoid leakage of live steam and consequently big energy losses, a sight glass is recommended to be installed downstream of the steam trap.

Single window SW sight glass, has been designed for this particular application.

Connections are female screwed.

USE:	Condensate pipes downstream steam traps.
AVAILABLE	
MODELS:	SW 12 - 5 mm thick glass

SIZES: DN 1/2", 3/4" and DN 1"

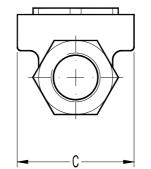
- CONNECTIONS: Female screwed ISO 7/1Rp(BS21).
- INSTALLATION: Horizontal or vertical installation. See IMI, installation and maintenance instructions.

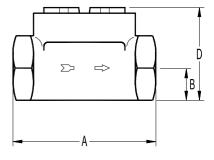


PMO – Max. operating pressure TMO – Max. operating temperature How to order: i.e. SW12 DN ½" BSP.

12 bar 150 ºC

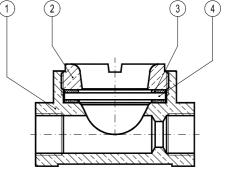
DIMENSIONS (mm)					
SIZE DN	A	В	с	D	WGT. Kgs
1/2"	80	16	62	52	0,6
3/4"	88	19	62	57	0,9
1"	88	23	62	60	0,85





MATERIALS					
POS.Nr.	DESIGNATION	MATERIAL			
1	Body	Brass EN12165 / CuZn39Pb2			
2	Glass nut	Brass EN12165 / CuZn39Pb2			
3	* Gasket	St.Steel / Graphite			
4	* Window glass	Borosilicate			

\*Available spare parts.



## VALSTEAM ADCA

We reserve the right to change the design and material of this product without notice